### Contents

### 3 Chapter 1 What Is Printmaking?

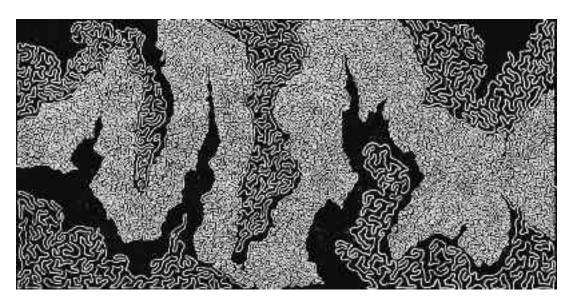
- 4 Prints and the Printmaking Process
- 6 Printmakers and Prints
- 8 Printmaking in the Modern Era
- 10 Printmaking Today
- 12 Methods of Printmaking
- 18 **How To:** Make a Chop
- 19 **Art History:** Hatch Show Print
- 20 **Studio Experience:** Stamped Print
- 22 Career Profile: Katsuyuki Nishijima
- 23 Chapter Review

# 24 Chapter 2 The Art of Printmaking

- 26 Art Styles
- 28 Composing Your Prints
- 29 Planning a Design
- 29 **How To:** Transfer a Design
- 30 The Elements of Art



- 32 Suggested Form
- 34 Color and Value
- 36 Art History: Israhel van Meckenem
- 38 The Principles of Design
- 39 Proportion
- 40 Pattern, Rhythm, and Movement
- 42 Unity, Variety, and Repetition
- 44 Studio Experience: Repeated Pattern Print
- 46 **Career Profile:** Red Grooms
- 47 Chapter Review



# 48 Chapter 3 Basic Relief 50 The Print in Relief 53 Art History: Albrecht Dürer


- 54 Wood Engraving
- 56 Linocut
- 58 **Elements of Art:** Line
- 58 Relief Carving Tools and Techniques
- 60 **How To:** Ink and Print a Relief Print
- 62 Expressive Possibilities
- 64 **Studio Experience:** Self-Portrait Linocut
- 66 Career Profile: Mary Azarian
- 67 Chapter Review

### 68 Chapter 4 Color in Relief

- 70 Hand Additions
- 73 **Art History:** Japanese *Ukiyo-e* Prints
- 74 Reduction Prints

- 75 **Elements of Art:** Color and Shape
- 76 **How To:** Make a Reduction Print
- 78 Process Books
- 80 **Studio Experience:** Reduction Print and Process Book
- 82 **Career Profile:** Elizabeth Catlett
- 83 Chapter Review





### 85 Chapter 5 Intaglio

- 86 Intaglio Basics
- 88 Intaglio Techniques
- 91 **How To:** Create an Intaglio Print
- 92 Creating Value in Drypoint
- 93 **Elements of Art:** Value
- 99 **Art History:** Mary Cassatt and the Impressionists
- 100 **Studio Experience:** Radial Design in Drypoint
- 102 **Career Profile:** Trenton Doyle Hancock
- 103 Chapter Review

#### 104 Chapter 6 Lithography

- 106 Lithography Basics
- 108 A New Technology
- 109 Lithography and Printing
- 110 Lithography, Commerce, and Culture
- How to: Stone Lithography
- 113 Paper-Based Lithography
- 114 "Drawing" with Lithography
- 118 Color Lithography
- 120 Lithography and New Media
- 122 Recording Daily Life
- 123 Art History: Romare Bearden
- 124 Lithography and Collage
- 126 **Principles of Design:** Rhythm and Movement
- 127 **How to:** Transfer Collage to Litho Paper
- 128 **Studio Experience:** Litho Collage
- 130 Career Profile: Beauvais Lyons
- 131 Chapter Review





### 133 Chapter 7 Monotype

134 "Painting" with Monotype

136 Additions to Monotype

137 Elements and Principles of Design:

Repetition and Variety

138 **How to:** Color Monotype

140 Reductive Technique

142 Degas and Monotype

144 Transfer Techniques

146 Monotype Today

147 Art History: Michael Mazur

148 **Studio Experience:** Watercolor Monotype

150 Career Profile: Samella Lewis

151 Chapter Review



### 153 Chapter 8 Silkscreen

154 Silkscreen Basics

157 Qualities of Silkscreen

159 The Stencil Method

160 Glue and Tushe Method

161 Photo Silkscreen Method

162 Art History: Andy Warhol

163 **How to:** Stretch a Frame

164 Elements and Principles: Unity and Variety

164 Everyday Life

165 Messages

166 Silkscreen Today

168 How to: Color Separation for a Screen Print

170 **Studio Experience:** Silkscreen

172 Career Profile: John Douglas

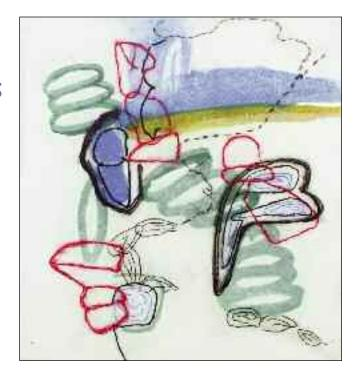
173 Chapter Review





## 175 Chapter 9 Mixed Methods and New Directions

- 176 Combining Methods
- 178 Hand Additions
- 180 Printing on Different Papers
- 182 Variations on the Major Methods
- 184 **How to:** Make a Collagraph
- 186 **Principles of Design:** Unity and Variety
- 187 **How to:** Use a Digital Design for
  - an Original Print
- 188 Art History: Kiki Smith
- 190 **Studio Experience:** Embossing
- 192 Career Profile: Sue Coe
- 193 Chapter Review



#### Studio Handbook

- 222 Glossary
- 236 Index